#### Halloween Scavenger Hunt

#### **Instructions**

Attached are a series of scavenger hunt clues designed to add some fun to your at-home trick-or-treating this year. All you need is some markers or crayons, a LEGO figure, and of course some treats at the end.

On the following two pages, there is a table detailing each of the clues, including a suggested order. Pages 4-13 of this document contain the clues and should be printed, while pages 14-23 are the solutions to each of the puzzles, in case you get stuck.

Thank you for staying home and staying safe!



If you enjoy this activity, please consider making a donation to your local food bank.

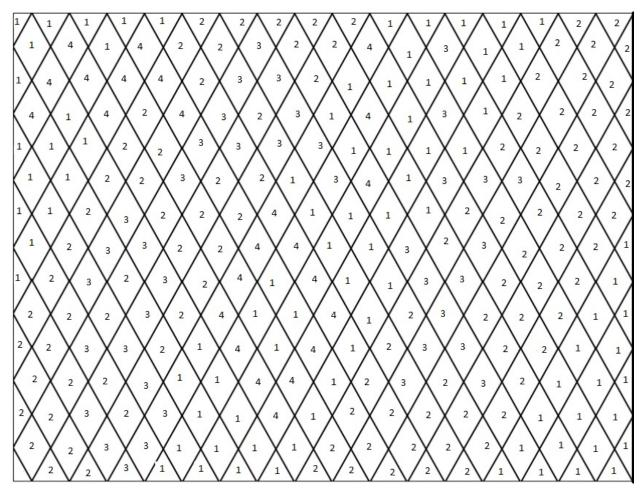
Let's scare hunger together this Halloween!

## Halloween Scavenger Hunt

Page	Start location (where	Destination	Notes
	to hide the clue)		
Colour by number  Loak to leave you know to wheth to do.  Colour by member to revent the next shull  Colour by member to revent the next shull	Handed to kids to start	Mailbox	Will need markers or crayons: light green, orange, black, dark purple
Decode a Clue  Pecode a Clue  For an analysis for the sent star?	Mailbox	Fridge or pantry	
Word Jumble  Hafforwar Jumble  Hafforwar Jumble  Financia trans and hafformar  Financia trans an	Fridge or pantry	Bed (each child to their own bed)	
Skull Puzzle  Shape on contact congulate  Showed in pile of have a number  On statistical metal in all more clar  clared of properties of your	Beds	Skeleton or bones outside	Cut into any shape puzzle pieces and divide between children's beds
Spider web thought bubble  Translation Translation or reasons to the state of the s	Skeleton or bones outside (you can make these out of cardboard)	Lego storage area	Tape LEGO figure to the page below thought bubble

Page	Start location (where to hide the clue	Destination	Notes
Pumpkin riddle  Linux four legs but do not res. You will find span we will be seen to see the	Lego storage area	Taped on underside of table	
Maze	Under table	TV	
Colour by number	TV	Shoes	Include markers or crayons: light green, orange, black, yellow, dark purple
Word search  Word Sourch  Management of the Mana	Shoes	Tree	
Connect the dots	Tree	Bathtub	Include a pencil. Fill tub with Halloween goodies

# Look below, you know what to do. Colour by number to reveal the next clue!




1 = light green

2 = orange

3 = black

4 = dark purple

## Decode a Clue



<b>U</b> = 10	M = 13
<b>G</b> = <b>7</b>	<b>9</b> = <b>5</b>
L = 11	N = 4
Y = 15	<b>S</b> = 17
H = 6	<b>T</b> = <b>12</b>
<b>A</b> = <b>3</b>	<b>E</b> = 1
W = 2	R = 16
K = &	F = 14
I = 9	

#### Are you hungry for the next clue?

11	5	5	8		14	5	16			9	12			2	6	1	16	1
15	5	10		7	1	12		1	<del>-</del> 7	5	13	1	12	6	9	4	7	
						<del>_</del> 12	<del>_</del> 5			<u>_</u>	3	<del>_</del> 12						

## Halloween Jumble



Put these Halloween words in the right order.

If you can't figure them out on your own, it will cost you a quarter.

WEALEOHNL	4
KOSOPY	
50GTH	
NRMOTSE	1 10
MIVAPRE	2 8
TEEKONSL	3
MUMYM	7 5
ОВО	9 6
NYCAD	11
1 2 3 4	5 6 7 8 9 10 11

Unscramble each of the clue words. Copy the letters in the numbered cells to other cells with the same number.

Bones are scattered everywhere

Fround a pile of leaves somewhere

One of those bones holds the next clue

Beware the owner watches you



I have four legs
but do not run.
You will find your
next clue taped to my
bottom.



I have four legs
but do not run.
You will find your
next clue taped to my
bottom.

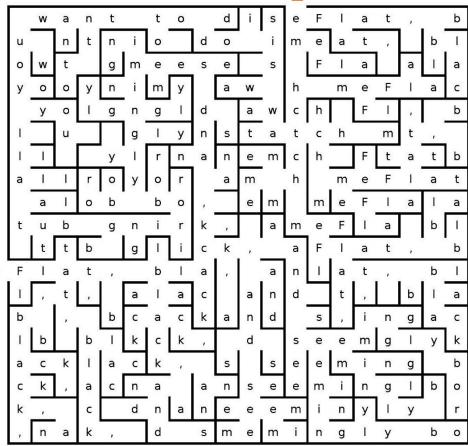


I have four legs
but do not run.
You will find your
next clue taped to my
bottom.




## Spell your way through the maze To get to your next clue





### Trick or treat, Smell my feet Give me something good to eat!



Where are yours?

## Word Search

Search up and down and left and right and black out these Halloween words.

The letters left behind will give you your next clue

ı	G	R	C	O	S	Т	U	M	Ε	О
W	-	Τ	C	Н	W	U	Р	0	В	Н
ı	G	Α	Ν	D	Τ	Α	L	Ν	L	Α
Α	S	Р	0	O	K	Υ	Ν	S	D	L
С	L	Р	0	G	Н	O	S	Τ	S	L
Α	Ε	U	M	Υ	Α	C	L	Ε	S	O
N	M	M	Т	O	Τ	Т	Н	R	Р	W
D	Α	Р	R	Ε	S	1	В	S	I	Ε
Υ	S	K	Ε	L	Ε	Т	0	Ν	D	Ε
N	K	I	Α	Т	Н	Ε	0	F	Ε	Ν
Α	L	Ν	Т	T	R		С	K	R	L



SPOOKY BOO CANDY TRICK HALLOWEEN SKELETON PUMPKIN TREAT MONSTERS GHOST COSTUME HAT SPIDER WITCH MASK

Fill in the remaining letters below:


## Connect the dots to get connected to your candy

.2

.14 .13 .9 .8 .4

.35 .34 .39

.36 .57

•32

•33


.31 .30 .29 .28 .25

.27 .26

.37 .38 .15 .12 .7 .5 .16 .11 .17

.24 .21 .20 .23 .22

# Look below, you kow what to do. Colour by number to find the next clue!




1 = Light green

2 = Orange

3 = Black

4 = Dark purple

## Decode a Clue



#### Are you hungry for the next clue?

## Halloween Jumble



Put these Halloween words in the right order.

If you can't figure them out on your own, it will cost you a quarter.



Unscramble each of the clue words.

Copy the letters in the numbered cells to other cells with the same number.

Bones are scattered everywhere


Fround a pile of leaves somewhere

One of those bones holds the next clue

Beware the owner watches you

#### \* Solution:

Pretend bones outside on the lawn – No need to buy any, you can make these out of cardboard!



I have four legs
but do not run.
You will find your
next clue taped to my
bottom.





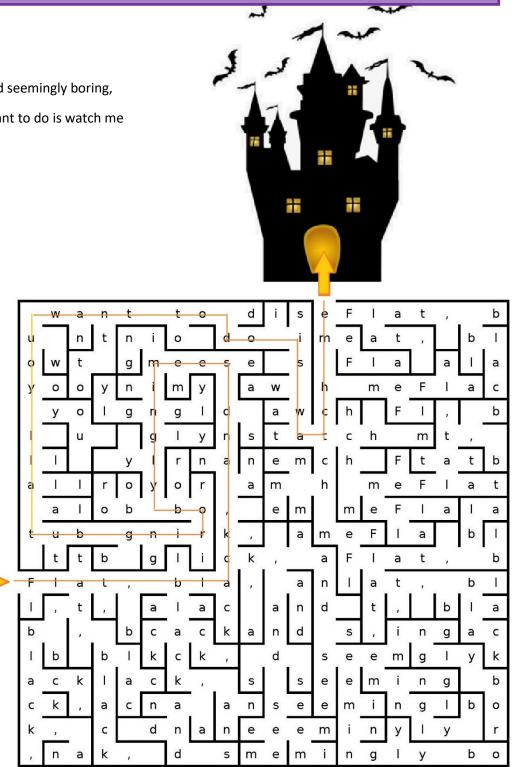
but do not run.
You will find your
next clue taped to my
bottom.

I have four legs

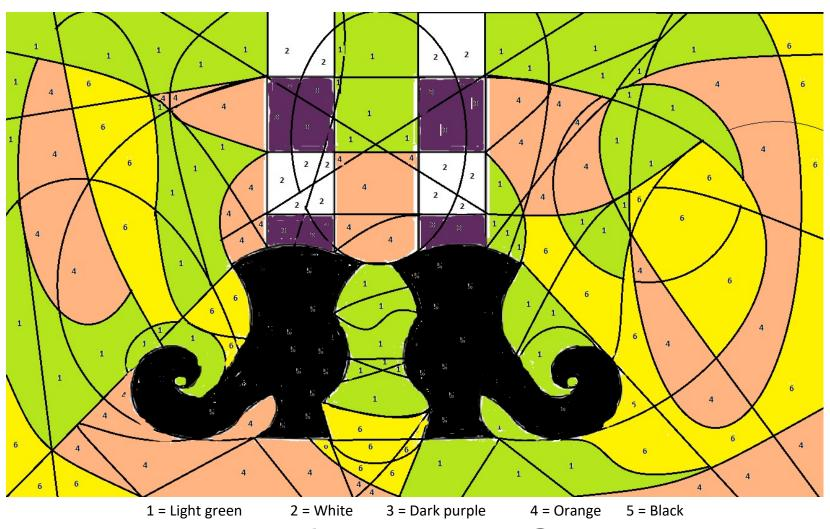


## Spell your way through the maze To get to your next clue

Flat, black and seemingly boring, But all you want to do is watch me



### Trick or treat, Smell my feet Give me something good to eat!



Where are yours?

### Word Search

Search up and down and left and right and black out these Halloween words.

The letters left behind will give you your next clue





SPOOKY BOO CANDY TRICK HALLOWEEN SKELETON PUMPKIN TREAT

MONSTERS GHOST COSTUME HAT SPIDER WITCH MASK

Fill in the remaining letters below:

I grow up big and tall and lose my clothes in the fall (tree)

## Connect the dots to get connected to your candy

